#### Review

# Computer-Delivered and Web-Based Interventions to Improve Depression, Anxiety, and Psychological Well-Being of University Students: A Systematic Review and Meta-Analysis

E Bethan Davies, BSc (Hons), MSc (Hons); Richard Morriss, MBChB, MMedSci, MD, FRCPsych; Cris Glazebrook, RGN, PhD, CPsychol

Division of Psychiatry and Applied Psychology, School of Medicine, Institute of Mental Health, The University of Nottingham, Nottingham, United Kingdom

#### **Corresponding Author:**

E Bethan Davies, BSc (Hons), MSc (Hons)
Division of Psychiatry and Applied Psychology, School of Medicine
Institute of Mental Health
The University of Nottingham
Jubilee Campus, Triumph Road
Nottingham, NG7 2TU
United Kingdom

Phone: 44 0115 74 84293 Fax: 44 0115 823 1289

Email: mcxebd@nottingham.ac.uk

# **Abstract**

**Background:** Depression and anxiety are common mental health difficulties experienced by university students and can impair academic and social functioning. Students are limited in seeking help from professionals. As university students are highly connected to digital technologies, Web-based and computer-delivered interventions could be used to improve students' mental health. The effectiveness of these intervention types requires investigation to identify whether these are viable prevention strategies for university students.

**Objective:** The intent of the study was to systematically review and analyze trials of Web-based and computer-delivered interventions to improve depression, anxiety, psychological distress, and stress in university students.

**Methods:** Several databases were searched using keywords relating to higher education students, mental health, and eHealth interventions. The eligibility criteria for studies included in the review were: (1) the study aimed to improve symptoms relating to depression, anxiety, psychological distress, and stress, (2) the study involved computer-delivered or Web-based interventions accessed via computer, laptop, or tablet, (3) the study was a randomized controlled trial, and (4) the study was trialed on higher education students. Trials were reviewed and outcome data analyzed through random effects meta-analyses for each outcome and each type of trial arm comparison. Cochrane Collaboration risk of bias tool was used to assess study quality.

**Results:** A total of 17 trials were identified, in which seven were the same three interventions on separate samples; 14 reported sufficient information for meta-analysis. The majority (n=13) were website-delivered and nine interventions were based on cognitive behavioral therapy (CBT). A total of 1795 participants were randomized and 1480 analyzed. Risk of bias was considered moderate, as many publications did not sufficiently report their methods and seven explicitly conducted completers' analyses. In comparison to the inactive control, sensitivity meta-analyses supported intervention in improving anxiety (pooled standardized mean difference [SMD] -0.56; 95% CI -0.77 to -0.35, P<.001), depression (pooled SMD -0.43; 95% CI -0.63 to -0.22, P<.001), and stress (pooled SMD -0.73; 95% CI -1.27 to -0.19, P=.008). In comparison to active controls, sensitivity analyses did not support either condition for anxiety (pooled SMD -0.18; 95% CI -0.98 to 0.62, P=.66) or depression (pooled SMD -0.28; 95% CI -0.75 to -0.20, P=.25). In contrast to a comparison intervention, neither condition was supported in sensitivity analyses for anxiety (pooled SMD -0.10; 95% CI -0.39 to 0.18, P=.48) or depression (pooled SMD -0.33; 95% CI -0.43 to 1.09, P=.40).

**Conclusions:** The findings suggest Web-based and computer-delivered interventions can be effective in improving students' depression, anxiety, and stress outcomes when compared to inactive controls, but some caution is needed when compared to other trial arms and methodological issues were noticeable. Interventions need to be trialed on more heterogeneous student samples and would benefit from user evaluation. Future trials should address methodological considerations to improve reporting of trial quality and address post-intervention skewed data.



(J Med Internet Res 2014;16(5):e130) doi:10.2196/jmir.3142

#### **KEYWORDS**

systematic review; meta-analysis; intervention; universities; students; mental health; depression; anxiety; health promotion

# Introduction

Depression and anxiety are common mental health problems experienced by university students [1]. A recent review reported a 30.6% mean prevalence rate of depression in students [2] and a cross-sectional survey reported 17.3% prevalence of clinically-significant psychiatric caseness in a UK student sample [3]. Being in higher education is associated with many stressors and transitional events, and students fall within the age range when common mental health problems are at their developmental peak [4]. Of students who screened below the threshold for anxiety and depression at entry to university, 9% were above the threshold for depression and 20% for anxiety 18 months into their course [5]. Depression and anxiety can impair students' academic performance and social functioning, cause significant burden at university, and potentially affect their future career opportunities [4,6,7]. Students' help-seeking behavior for their mental health difficulties is limited, with many not contacting relevant professional services [8]. Young people do not seek out help for several reasons, including personal preferences for self-reliance in managing their mental health [9].

Computer-delivered and Internet-enabled interventions have been increasingly trialed in recent years [10]. Programming technology means interventions can be delivered using a range of multimedia formats and interactive features to engage users and facilitate intervention efficacy [11]. Computer- and Internet-delivered interventions hold many advantages; they can be tailored to student needs, accessed anonymously, and provide a more comfortable private environment to access sensitive information [12]. Online interventions can be a form of outreach to individuals who may not access traditional face-to-face services [13]. Evidence-based psychotherapies have been effectively adapted for Internet-based delivery, with much evidence supporting computer-delivered cognitive behavioral therapy (CCBT) in improving depression and/or anxiety outcomes [14-17]. The Internet is an essential tool for higher education and thus highly accessible to students [12,18]. Students also use the Internet for health-related purposes; over a third of students stated that information found via the Internet had a significant effect on their own health self-care [18]. Given that students may not seek out professional help for their mental health, computerized technologies could provide access to self-help. Students may have favorable preferences toward self-help due to their increasing independence and ability to be self-reliant during their transition to young adulthood [19]. Over half of students in an Australian sample who screened for high psychological distress reported strong intentions in using an online program for student well-being [12]. As Internet-based interventions have been cited as an approach that may be particularly engaging and useful for higher education students given their limited help-seeking behavior [12,20-22], there is a need to identify and synthesize the evidence from these types

of interventions for improving common mental health difficulties in higher education populations. Several UK universities appear to offer online counselling to their students, but students still have to engage in help-seeking behavior to access these services and may have stigmatizing attitudes toward professional help [23]. Self-guided computer and Internet-based resources may help to avoid this stigma and be in line with preferences for self-reliance. The recent systematic review by Farrer and colleagues [4] explored technology-based interventions trialed in higher education populations and has provided a comprehensive narrative appraisal of these trials. However, quantitative analysis was not conducted due to the variation of technologies employed in the studies. We hope to expand on this by focusing only on interventions delivered through websites and offline computer programs for improving mental health outcomes, and conducting meta-analysis to explore these outcomes. Analysis of this type of intervention in student populations has not been explored previously. The aim of this review is to explore whether computer-delivered and Web-based (ie, website-based) interventions are effective in improving depression, anxiety, and psychological well-being in higher education students.

# Methods

# Search Methodology and Identification of Trials

Nine electronic databases, including PsychINFO, CENTRAL, and PsychMed, were searched in March-April 2012; the search was repeated in June 2013 to ensure the search was as current as possible. Search terms (Multimedia Appendix 1) were developed through literature review and related to Internet- and computer-delivered interventions, mental health, and higher education. Several publisher websites, published reviews, and intervention studies were hand-searched. There was no restriction in year or language of publications. Studies met the following eligibility criteria:

- The interventions had to aim to improve psychological distress, stress, depressive, or anxiety symptomology, and had administered valid and reliable measure(s) reflecting this symptomology. Interventions that also addressed general aspects of psychological well-being (eg, sleep) and included a primary mental health outcome were also included.
- 2. The intervention was delivered via a website or offline computer program and accessed via computer, laptop, or other technological device (eg, tablet). These technological mediums were used as a medium for delivering the intervention. Human support was included in the review providing it was delivered by laypersons or non-health care professionals and was a complementary component of intervention.
- 3. The study was published in a peer-reviewed journal.
- 4. The intervention was trialed through randomized controlled trial (RCT) design. Trial arms need to consist of an



experimental condition and an inactive control (ie, no-treatment or wait list control) condition and/or an active control and/or comparison intervention. Active control was defined as participants who received materials designed to mimic the time and attention received by participants assigned to the intervention. Active controls were not designed to produce the same changes upon outcomes as expected in the intervention.

 The intervention was trialed on undergraduate and/or postgraduate students in higher education institutions [HEIs]. HEIs were tertiary educational institutions, such as universities and colleges.

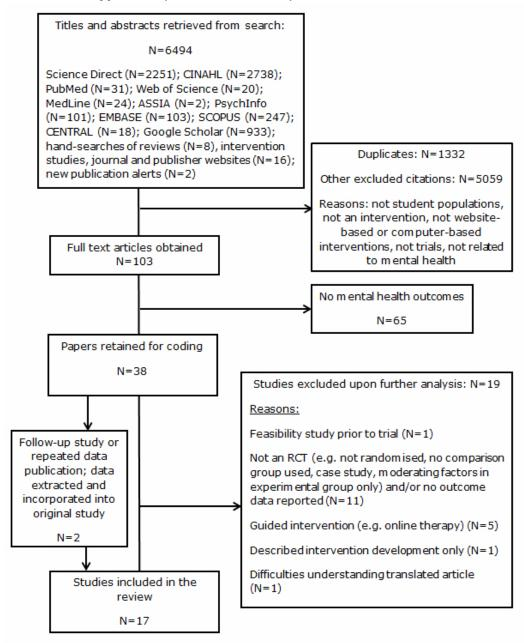
Secondary outcomes of interest were help-seeking behavior, mental health service utilization, diagnosis of mental disorder, and participant attrition. Interventions were excluded if there was face-to-face human support adjunct to intervention, they were not Web-based or offline computer programs, they were online support groups, or were mobile or tablet applications. Interventions that utilized computers/Internet to facilitate communication (eg, email, online counselling) between health professionals and users were also excluded as we wanted to explore whether computer-delivered and Web-based interventions were comparable to traditional therapies (eg, face-to-face CBT) and had any effects on mental health outcomes in comparison to receiving no treatment. Mobile applications ("apps") were also excluded as, at the time of

conducting the search, it was felt these were relatively new mediums in terms of therapeutic interventions and appeared more likely to be used as a device to display information in the same way as a DVD/video. Online interventions for eating disorders and alcohol/substance use were not included as these have been previously reviewed in students [24,25]. Publications were excluded if they focused on mediating effects upon outcome measures only within experimental groups, or if both the intervention and active control/comparison intervention received the same intervention materials and there was no inactive control condition.

A total of 6494 titles and abstracts were retrieved from the search and screened by EBD to address their inclusion eligibility. Reference lists of relevant reviews were also searched. The updated search resulted in inclusion of some additional studies that were not published at the time of the first search. The full text of 103 articles was obtained for further analysis and coding. Of these, 38 addressed the targeted mental health criteria and 19 were excluded as they did not meet eligibility criteria or presented translation difficulties [26] (see Multimedia Appendix 2 for further description). A total of 19 articles met inclusion criteria, which included one follow-up to an included study [27] and two publications reporting the same trial [28,29]; data from both were extracted and collapsed into the original studies, resulting in 17 citations. Figure 1 outlines the search process (also see Multimedia Appendix 3).



Figure 1. PRISMA flowchart outlining process for systematic review/meta-analysis.



#### **Data Extraction and Assessment**

Data extraction was performed by EBD using a template based on the Cochrane Review template [30] and the CONSORT checklist for reporting eHealth interventions [31]. Authors were contacted if necessary to clarify information. Data regarding post-intervention means and standard deviations from relevant mental health outcome measures and information about participant attrition were extracted from the included studies and entered into Review Manager ("RevMan") software [32].

Interventions were classified by their type of prevention [33]: "universal interventions" target a whole population regardless of individual risk and do not involve screening; "selective interventions" select individuals at some risk of a mental health disorder but without screening of mental health symptomology; "indicated interventions" target those who screen for some level of mental health symptomology but do not have a diagnosis;

and "treatment interventions" are delivered to individuals with a diagnosed mental disorder [4]. For this review, "selective" and "indicated" interventions were collapsed into one category as it can be difficult to decipher whether interventions discretely fit into one category.

The level of human support provided to participants was coded using categories used previously [4,34]. Only three categories were used as we did not aim to explore interventions that involved extensive contact time between participants and a human contact. The three categories were: (1) no-contact intervention (no human face-to-face or verbal contact for any aspect of study; email contact only with participants), (2) self-administered intervention (human contact for administration of measures only), and (3) semi-guided intervention (human contact ≤90 minutes for prompts or reminders, guidance on intervention use, and/or support in completing intervention).



The Cochrane Collaboration risk of bias tool [35] was used to assess trial quality. The tool provides a checklist to aid understanding of trial quality and does not calculate an overall quality score. The tool assesses study bias across five methodological domains: sequence generation, allocation concealment, blinding, incomplete outcome data, and selective reporting.

## **Process for Meta-Analysis**

Meta-analyses were planned to explore the effects of interventions upon depression, anxiety, stress, and psychological distress related outcomes. These outcomes were analyzed in three subgroups: (1) comparing intervention to inactive control, (2) comparing intervention to active control, and (3) intervention compared to comparison intervention. If trials conducted three or more trial arms, the trial arms were separated corresponding to the three comparison analyses. In studies using two or more active control or comparison intervention conditions, the least active control was entered into analysis. Secondary analyses were conducted to explore year of publication and use of participant incentives upon outcomes, as well as exploring rates of attrition between trial arms. Continuous data on clinical outcomes are often not normally distributed and extracted data were explored for normality via presence of skew. This is done by multiplying the standard deviation by two; if the mean is smaller than this number, it suggests the data is skewed [36]. RevMan was used for calculating effect sizes and conducting meta-analyses. Standard errors were transformed into standard deviations by multiplying the standard error by the square root of the sample size. If insufficient outcome data were reported for extraction, those studies were not included in meta-analysis. If studies reported more than one type of outcome measure for specific outcomes of interest, the measure most aligned to DSM-IV criteria for depressive and anxiety disorders was selected for analysis. The Standardized Mean Difference (SMD) is a version of effect size typically calculated in reviews and is expressed as Hedges' g. SMDs were calculated for each included study by subtracting the post-intervention mean of the intervention condition from the post-intervention mean of the comparison condition, and dividing this by the pooled standard deviation from both conditions [37]. Use of SMD allows for comparisons across included studies where they used different psychometric measures to assess the same outcomes [38]. Inferences of Hedges' g can be made using Cohen's d conventions as small (0.2), medium (0.5), and large (0.8) [39].

We anticipated included studies would be heterogeneous due to the different types of preventative intervention and so would differ on the baseline symptomology of participants. To help account for the expected heterogeneity, Random Effects Models (RAM) with 95% confidence intervals (CI) were applied throughout analysis. RAM assumes that included studies are trialed on different populations and so are calculating different intervention effects [38,40]. The  $I^2$ statistic was calculated to explore heterogeneity and is expressed as a percentage indicating its degree: 25% indicates low heterogeneity, 50% suggests moderate, and 75% is a threshold marker for high heterogeneity [41]. The Q statistic was also calculated and provides the statistical significance of heterogeneity.

# Results

#### **Intervention Characteristics**

The search yielded 17 studies. The symptomology measured within trials were depression [28,42-52], anxiety [28,42-48,50], stress [46,53-55], psychological distress [50,54,56], social anxiety [52], and examination anxiety [57]. Some interventions focused on general psychological well-being: improving relationship functioning [43,44], decreasing elevated levels of perfectionism [28,42], increasing students' use of mindfulness [54], improving international students' social support, acculturation, and hardiness [56], and increasing use of lucid dreaming to help alleviate depression [51]. Of the studies, seven trials were of three interventions conducted on separate samples; therefore, there are 14 distinct interventions for review. Multimedia Appendix 4 provides a summary of included interventions.

A total of 11 trials were selective or indicated interventions, where participants were included if they were screened for specific aspects of mental health symptomology or other psychological factors [28,42,45-50,53,55,57]. Inclusion criteria included: elevated perfectionism [28,42], elevated stress [53,55], minimal/mild symptoms of depression and anxiety [45,50], low/moderate psychological distress [47], elevated anxiety sensitivity [48], elevated psychological distress [49], self-reported examination anxiety [57], and mild/moderate levels of depression, anxiety, or stress [46]. Five trials were universal, in which mental symptomology were not explicit inclusion criteria; participants had to be in ≥4 month long romantic relationships [43,44], be Indian international students [56], have no lucid dreaming experience [51], or have access to an Internet-connected computer [54]. One intervention was treatment as participants met DSM-IV diagnostic criteria for social anxiety [52]. It is difficult to decipher whether some included trials discretely fitted the selective or indicated type. Some studies recruited participants with minimal symptomology or focused on other risk factors for depression and anxiety, such as elevated perfectionism [28,42].

studies, contained Of the 11 two trial [42,44-46,48,49,51,54-57], with five using three arms [28,43,47,52,53], and one study with four arms [50]. Five trials compared intervention to inactive (ie, no treatment or waitlist control) and either an active control [53] or comparison intervention [28,47,50,52], five trialed the intervention to an active control [44,45,55-57], six trialed against inactive control [42,46,48,49,51,54], and one compared intervention to a comparison intervention and active control [43]. Further, 13 studies [28,42-50,52,55,57] trialed interventions based on CBT; this included seven studies in which three interventions were trialed on separate samples [28,42-44,47,49,50]. Other interventions were based on mindfulness [54], stress management theory and cognitive learning theory [53], and lucid dreaming [51].

# **Location and Delivery of Intervention**

The majority of interventions were delivered via a website or university intranet (n=13) with four being offline computer programs [43-45,55]. Five trials were delivered at a study site,



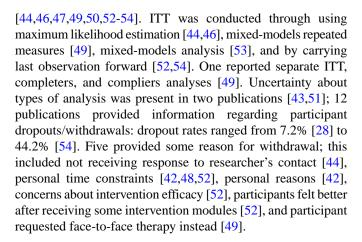
eg, researcher-monitored computer lab [43-45,47,50,55], while participants in six Internet-based interventions accessed the intervention in their own location [48,49,52,53,56,57]. A total of 14 trials had interventions with an modular/sectional format [28,42-48,50,52,54-57] ranging from three [56] to 13 modules [28,42]. The other trials coupled module-based ("MoodGym") and psycho-educational ("BluePages") websites [49], provided biweekly instruction via a website [51], and included a psycho-educational stress management website [53]. The intervention delivery period ranged from 2 [53,54] to 12 weeks [42], with median length of 6 weeks. All studies reported short-term outcomes (≤12 weeks) with measures usually administered at the end of the trial. Five reported additional follow-up at 6 months [46,48,53], 10 months [44], and 1 year post-baseline [52]. Four Web-based interventions stated how much time was required to spend accessing the intervention: at least four 20-minute periods over 2 weeks [53]; 1 hour per week over 3 weeks [47]; 30 minutes per week over 6 weeks [57]; and 5-7 days for each module [48]. The four computer-delivered interventions took between 30 to 120 minutes [43-45,55] to complete and were supplemented by weekly standardized

# **Use of Human Support in Interventions**

were classified Seven trials as self-administered [28,42,48,51-53,57], with nine being semi-guided [43-47,50,54-56]. Participants in one trial received no reminders but it was unsure if there was face-to-face/verbal contact between researchers and participants [49]. For semi-guided interventions, six trials involved sending standardized emails periodically to encourage participants to complete the intervention [54,56], or to remind participants about the principles learned in the computer-based intervention [43-45,55]. Chiauzzi [53] sent reminder emails only if participants were not accessing the intervention for the required duration. Two trials featured weekly telephone or email-based support from a "program coach" [46] or from the researchers [55] to help participants complete the intervention or to prompt skills practice. Six trials [43-45,47,50,55] were carried out at a study site where a researcher was present to provide support and aid participants' familiarity with the intervention. One intervention involved peer interaction via online forum [56]. Three offline computer-delivered interventions involved a single session of participant-computer interaction, supplemented with hard copies of the presented material [43,44] or worksheets to complete after experiencing a stressful encounter [45]. The additional computer-delivered intervention was accessed weekly over 6 weeks and was supplemented with hard copies and a practice version of the intervention on a USB flash drive for off-site personal access [55].

#### **Participant Characteristics**

A total of 1795 participants consented and were randomized to a trial arm. Sample sizes ranged from 38 [50] to 240 [53]. Four trials had samples of ≥150 participants [45,49,51,53]. Overall, 1480 were explicitly included in analyses. Seven studies explicitly stated analysis was conducted on participants who completed pre-post intervention measures [28,42,45,48,55-57], while eight studies conducted intention-to-treat [ITT] analyses



The 10 studies describing their sample's age range included participants ranging from 17 to 51 years. In 15 trials, participants' mean age ranged from 18.37 to 28.2 years; their mean age from these was 22.6 years. All studies recruited males and females, with females being the majority in 15 studies. Gender balance varied from 50% [55] to 88.46% [54] of the sample being female. A total of 10 trials were conducted on undergraduate populations [28,42-45,47,48,50,51,53], five on both undergraduates and postgraduates [46,49,52,54,57], and two on postgraduates only [55,56]. Psychology students were overrepresented in the undergraduate studies with seven recruiting psychology undergraduates only [28,42-45,48,50] and another recruiting psychology and health sciences students [47]. Likewise, seven trials reported use of course or financial credit for participation [42-45,47,50,51,55]. The majority of trials (n=7) were conducted in HEIs in the United States [43-45,51,53,56], with three trials in Canada [28,42,46] and Australia [47,48,50], two in the United Kingdom [54,57], one in Spain [52] and Norway [49]. Further, 13 trials were conducted within one HEI [28,42-45,47,48,50,51,54-57]; the others recruited students at two [49,52], three [46], and six [53] HEIs.

# **Multimedia Use and Interactivity of Interventions**

Limited information was provided regarding multimedia and interactivity. Text was presented in all interventions, with the use of images/graphics also reported [43,44,47-49,53,56]. Animation, music, and audio voiceovers were used in the examination anxiety intervention [57], and the social anxiety intervention utilized streaming of online videos to expose participants to an anxiety-inducing situation [52]. MoodGym [47,49,50] included interactive activities and an online workbook. Recently published studies appeared to provide more information on the presentation and interactivity of intervention content. Day [46] reported each module was presented using a range of videos, audio, pictures, and interactive activities. Mindfulness was taught through text and videos, and participants were able to choose to listen to either a male- or female-delivered 10-minute audio of meditation instruction [54]. SMART-OP [55] incorporated animation, videos, and text to create a tailored user experience, as well as using game-like interactive tasks.

#### **Outcome Measures Used**

A small number of established valid and reliable measures were used to primarily measure depression, anxiety, psychological



distress, and stress outcomes (see Table 1). Stress is an important psychological well-being outcome given that students are faced with several stressors during their studies and elevated stress can increase the risk of developing mental health difficulties

[58]. All trials administered self-report measures to participants, either through hard copy or through online administration. One study administered the Trier Social Stress Test and measured associated physiological stress responses [55].

Table 1. Outcome measures used for assessment of depression, anxiety, psychological distress, and stress in the included studies.

Author	Anxie	ety				Depres	ssion		Psychological dis- tress		Stress	
	ASI <sup>a</sup>	$BAI^b$	DASS-21 <sup>c</sup>	$SAD^d$	TAI <sup>e</sup>	$\mathrm{BDI}^\mathrm{f}$	CES-D <sup>g</sup>	DASS-21	K10 <sup>h</sup>	PHQ-4 <sup>i</sup>	PSS <sup>j</sup>	DASS-21
Arpin-Cribbie 2012	1	<b>√</b>			·		1		,	,	✓	
Botella 2010				✓		✓						
Braithwaite 2007		✓				✓						
Braithwaite 2009		✓				✓						
Cavanagh 2013										✓	✓	
Chiauzzi 2008											✓	
Cukrowicz 2007		✓					✓					
Day 2013	✓		✓					✓				✓
Ellis 2011			✓					✓	✓			$\checkmark^k$
Kanekar 2010									<b>√</b> ¹			
Kenardy 2003	✓						✓					
Lintvedt 2011							✓					
Orbach 2007					✓							
Radhu 2012		✓					✓				✓	
Rose 2013											✓	
Sethi 2010			✓					✓	✓			$\checkmark^k$
Taitz 2011						✓						

<sup>&</sup>lt;sup>a</sup>ASI: Anxiety Sensitivity Inventory

# **Questionnaire Response Burden**

Response burden reflects the amount of strain put on an individual to complete measures; factors influencing burden include length and intensity of measures and concentration required to complete them [59]. Response burden is a factor to consider in trials as participants typically complete a battery of measures at baseline and post-intervention, and potentially at more time-points during trials. Too many questions may increase burden and result in greater attrition or lower response rates [59]. We calculated the number of questions participants

completed by reviewing the measures within included publications and totaling the approximated number of items within administered measures. It was estimated the measurement battery ranged from 25 [46] to 225 questions [42]. The estimated median number of questions presented to participants was 75 items.

# Participant Satisfaction/Evaluation With Intervention

Eight studies administered a form of participant evaluation [46-49,53-55,57]. Included interventions were reported to be highly useable [55], satisfactory [53], credible [48], and to be



<sup>&</sup>lt;sup>b</sup>BAI: Beck Anxiety Inventory

<sup>&</sup>lt;sup>c</sup>DASS-21: Depression Anxiety and Stress Scale – 21 item version

<sup>&</sup>lt;sup>d</sup>SAD: Social Avoidance and Distress scale

<sup>&</sup>lt;sup>e</sup>TAI: Test Anxiety Inventory

<sup>&</sup>lt;sup>1</sup>BDI: Beck Depression Inventory

<sup>&</sup>lt;sup>g</sup>CES-D: Center for Epidemiologic Studies Depression Scale

<sup>&</sup>lt;sup>h</sup>K10: Kessler Distress Scale – 10 item version

<sup>&</sup>lt;sup>i</sup>PHQ-4: Patient Health Questionnaire – 4 item version

<sup>&</sup>lt;sup>j</sup>PSS: Perceived Stress Scale

<sup>&</sup>lt;sup>k</sup>Data from stress subscale of DASS-21 was not reported in the published article.

<sup>&</sup>lt;sup>1</sup>Shorter version of scale used to analyze data collected on K10.

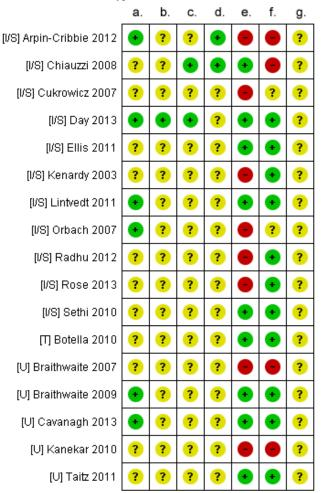
moderately-to-highly useful and helpful [46,47,49,54,57]. Cavanagh [54] directly asked participants if they felt the intervention had been beneficial; the majority felt the mindfulness intervention had at least some personal benefit. Day's intervention [46] underwent usability, efficiency, and acceptability testing by university students prior to being trialed [60].

#### Risk of Bias in Included Studies

We believed the risk of bias in included studies to be moderate—this was mostly due to publications being unclear or providing insufficient details (see Figure 2). All participants were randomized but only six studies [28,43,46,49,54,57] described their randomization method: a random number table [28], a computer-generated randomization sequence [43,46,49,54], and through tossing a coin [57]. Two studies [43,56] did not explicitly state how many participants were in each condition. It is viable to blind those collecting and/or assessing outcome data, as blinding participants can be difficult

given the type of controls [14,31]. One study stated single-blindedness of participants and provided post-intervention evaluation of researchers' non-blindedness [53]; another reported single-blindedness of researcher collecting data [28]. Seven studies [28,42,45,48,55-57] explicitly did completers' analyses—overall, 208 participants were not included in analysis. Outcome data from three studies could not be extracted due to not reporting participant numbers in each condition [43,56], not reporting SD/standard error data [43,53], and assessing outcome data using a shortened version of the measure [56]. Gender balance is an issue as the majority of trials had more female than male participants. Baseline symptomology is also a potential source of bias for the review, as it may have caused some difficulties comparing intervention effectiveness in improving mental health outcomes. Trials varied in the level of mental health-related symptomology they targeted at baseline; some only recruited participants with minimal symptoms, while others wanted those experiencing elevated symptoms.

Figure 2. Breakdown of each type of risk of bias identified in the included studies.



- a. Random sequence generation (selection bias)
- b. Allocation concealment (selection bias)
- c. Blinding of participants and personnel (performance bias)
- d. Blinding of outcome assessment (detection bias)
- e. Incomplete outcome data (attrition bias)
- f. Selective reporting (reporting bias)
- g. Other bias
- Low risk of bias
- Unclear risk of bias
- High risk of bias

# Distribution of the Reported Data

Six studies explicitly stated their data had been checked for violations of assumptions of normality [28,45,49,53,55,57]. Two studies transformed skewed data for analysis to approximate a normal distribution [53,55], while Orbach [57] used non-parametric tests for skewed data. None of the included studies appeared to provide alternative measures of central

tendency. Overall, there were 10 studies that reported skewed post-intervention on at least one primary outcome measure of interest [28,42,44-47,49,51,52,54].



# Meta-Analysis for Anxiety, Depression, and Psychological Distress Outcomes

Outcome data relating to the mental health symptomology measures was not extracted from three studies due to insufficient data reporting [43,53,56]. Orbach's trial [57] was excluded from meta-analysis for anxiety outcomes, as test anxiety is considered an "extreme" reaction to examinations and is distinct from commonly diagnosable anxiety disorders [57]. Data regarding participant attrition could be extracted from two of these studies [53,57]. All mental health outcomes were continuous and scale-based, and were extracted as endpoint average scores with lower scores indicating fewer symptoms. Within the presented analyses, negative SMD values support the intervention condition.

Three analyses exploring intervention compared to inactive control, intervention compared to active control, and intervention compared to comparison intervention were conducted and are reported separately. For each type of comparison, outcomes relating to depression, anxiety, psychological distress, and stress are separately reported. For each outcome within each comparison, analyses are presented twofold: non-skewed data were analyzed first, with a secondary sensitivity analysis conducted to analyze skewed and non-skewed data on each outcome. If skewed data were present in one trial arm but not in the other, it was included in sensitivity analysis. Findings within forest plots were subgrouped by the separate measures used to measure each outcome in addition to calculation of an overall pooled effect. On all presented forest plots (see Figures), the bracketed letter before author name indicates their type: [U] universal intervention, [I/S] indicated or selective intervention, and [T] treatment intervention.

# Web-Based or Computer-Delivered Intervention Compared to Inactive Control

Seven trials used this trial arm comparison to investigate effects of intervention upon anxiety outcomes. All trials were based on CBT and include four separate trials of two interventions [28,42,47,50]. Two trials reported non-skewed data—for these there was no difference between intervention and control for anxiety (n=93, 2 RCTs, pooled SMD -0.67, CI -1.59 to -0.25, Z=1.43, P=.15;  $I^2=66\%$ , P=.09). Sensitivity analysis incorporated an additional five studies reporting skewed data.

This analysis significantly favored the intervention (n=374, 7 RCTs, pooled SMD -0.56, CI -0.77 to -0.35, Z=5.19, P<.001;  $I^2=0\%$ , P=.63; see Figure 3).

Nine trials that compared intervention to inactive control reported depression outcomes. Eight trials had CBT-based interventions and included five separate trials of two interventions [28,42,47,49,50]. Three trials reported non-skewed outcome data and significantly favored intervention (n=144, 3 RCTs, pooled SMD -0.67, CI -1.15 to -0.20, Z=2.77, P=.006;  $I^2=43\%$ , P=.17). A separate sensitivity analysis included an additional six studies reporting skewed data, with this analysis significantly favoring intervention (n=712, 9 RCTs, pooled SMD -0.43, CI -0.63 to -0.22, Z=4.06, P<.001;  $I^2=39\%$ , P=.11; see Figure 4).

Two trials measured psychological distress, of which one reported skewed data [54]. Cochrane Collaboration guidelines suggest forest plots should not be produced for outcomes with single studies [61]; therefore, findings from the single non-skewed trial are presented in Multimedia Appendix 5. A sensitivity analysis was performed to include the additional study, which found no difference between intervention and control (n=123, 2 RCTs, SMD -1.39, 95% CI -3.79 to 1.02, Z=1.13, P=.26). Significantly high heterogeneity was present ( $I^2=92\%$ , P<.001).

Three RCTs included an outcome measure of stress. For the two studies reporting non-skewed data, there was significant favorability for intervention (n=151, 2 RCTs, pooled SMD -0.44, CI -0.77 to -0.12, Z=2.68, P=.007;  $I^2=0\%$ , P=.49). A separate sensitivity analysis included the additional skewed data, which significantly favored intervention (n=217, 3 RCTs, pooled SMD -0.73, CI -1.27 to -0.19, Z=2.64, P=.008). A significant high level of heterogeneity was present ( $I^2=72\%$ , P=.03).

Looking at attrition rates, participants were significantly more likely to leave the study early if they were randomly assigned to receive intervention (n=999, 11 RCTs, OR 2.73, CI 1.56-4.76, Z=3.54, P<.001;  $I^2=30\%$ , P=.20; Figure 5). A total of 118 (22.7%) left the intervention condition early, compared to 52 (10.8%) in the inactive control condition.



Figure 3. Sensitivity analysis of post-intervention anxiety outcomes for intervention compared to inactive controls.

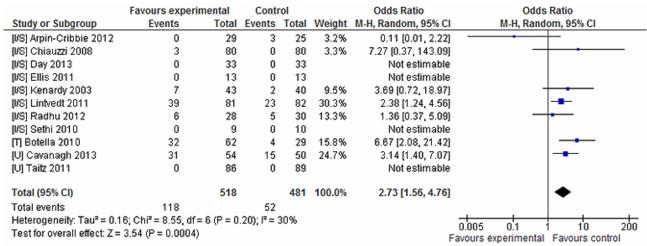
	Experimental		Control				Std. Mean Difference	Std. Mean Difference		
Study or Subgroup	Mean	SD	Total	Mean	SD	Total	Weight	IV, Random, 95% C	I IV, Random, 95% CI	
1.1.1 ASI										
[I/S] Kenardy 2003 Subtotal (95% CI)	21.89	8.97	36 <b>36</b>	24.66	9.41	38 <b>38</b>	21.3% <b>21.3</b> %	-0.30 [-0.76, 0.16] - <b>0.30 [-0.76, 0.16</b> ]		
Heterogeneity: Not applic	able									
Test for overall effect: Z =	1.27 (P =	= 0.20)								
1.1.2 BAI										
[I/S] Arpin-Cribbie 2012	14.14	8.53	29	19.73	12.36	22	14.0%	-0.53 [-1.10, 0.03]	ı <del></del>	
[l/S] Radhu 2012	16.18	15.65	22	22.96	15.05	25	13.3%	-0.43 [-1.02, 0.15]	-	
Subtotal (95% CI)			51			47	27.3%	-0.48 [-0.89, -0.08]	• • ·	
Heterogeneity: Tau <sup>2</sup> = 0.0	i0; Chi²=	0.06, d	lf = 1 (P	= 0.81)	$ I^2 = 0\%$	5				
Test for overall effect: Z =	2.35 (P =	= 0.02)								
1.1.3 DASS-21										
[I/S] Day 2013	5.7	4.49	33	9.93	7.77	33	18.2%	-0.66 [-1.15, -0.16]	ı <del></del>	
[I/S] Ellis 2011	4.46	4.91	13	9.39	5.06	13	6.7%	-0.96 [-1.78, -0.14]	i ——	
[l/S] Sethi 2010	8.6	4.1	9	13.8	3.8	10	4.4%	-1.26 [-2.27, -0.25]	]	
Subtotal (95% CI)			55			56	29.2%	-0.82 [-1.21, -0.43]	<b>◆</b>	
Heterogeneity: Tau² = 0.0	i0; Chi²=	1.25, d	lf = 2 (P	= 0.54)	; I² = 0%	5				
Test for overall effect: Z=	4.10 (P ·	< 0.000	1)							
1.1.4 SAD										
∏ Botella 2010	7.67	5.81		11.28	7.45	29	22.2%	-0.56 [-1.01, -0.11]	] —	
Subtotal (95% CI)			62			29	22.2%	-0.56 [-1.01, -0.11]	→	
Heterogeneity: Not applic	able									
Test for overall effect: Z=	2.45 (P =	= 0.01)								
Total (95% CI)			204			170	100.0%	-0.56 [-0.77, -0.35]	ı ◆	
Heterogeneity: Tau² = 0.0	10; Chi²=	4.36, d	lf = 6 (P	= 0.63)	$ I^2  = 0\%$	5				
Test for overall effect: Z=	5.19 (P	< 0.000	01)		-				Favours experimental Favours control	
Test for subgroup differe	nces: Ch	$i^2 = 3.0$	5, df = 3	P = 0	38), I²=	1.8%			i avours experimentar i ravours control	

Figure 4. Sensitivity analysis of post-intervention depression outcomes for intervention compared to inactive controls.

	Exp	eriment	al	C	ontrol		9	Std. Mean Difference	Std. Mean Difference
Study or Subgroup	Mean	SD	Total	Mean	SD	Total	Weight	IV, Random, 95% CI	IV, Random, 95% CI
1.4.1 BDI									
∏ Botella 2010	2.79	3.33	62	4.21	3.21	29	12.6%	-0.43 [-0.87, 0.02]	
[U] Taitz 2011	8.06	8.04	86	8.53	8.6	89	18.7%	-0.06 [-0.35, 0.24]	
Subtotal (95% CI)			148			118	31.2%	-0.20 [-0.56, 0.15]	<b>◆</b>
Heterogeneity: Tau <sup>2</sup> = 0.0	03; Chi <b>²</b> =	: 1.85, d	f=1 (P	' = 0.17	$ I^2 = 46 $	%			
Test for overall effect: Z=	1.12 (P	= 0.26)							
1.4.2 CES-D									
[I/S] Arpin-Cribbie 2012	19.53	8.08	29	27	9.62	22	9.0%	-0.84 [-1.42, -0.26]	<del></del>
[I/S] Kenardy 2003	15.22	4.85	36	21.03	7.72	38	11.5%	-0.89 [-1.37, -0.41]	<del></del>
[I/S] Lintvedt 2011	18	16	81	22.4	12.1	82	18.1%	-0.31 [-0.62, -0.00]	
[I/S] Radhu 2012	20.73	13.54	22	28	13.86	25	8.9%	-0.52 [-1.10, 0.06]	
Subtotal (95% CI)			168			167	47.4%	-0.59 [-0.90, -0.28]	•
Heterogeneity: Tau² = 0.0	04; Chi² =	: 5.18, d	f= 3 (P	' = 0.16	; I² = 42	%			
Test for overall effect: Z=	3.77 (P	= 0.000	2)						
1.4.3 DASS-21									
[I/S] Day 2013	10.43	4.49	33	14.6	9.51	33	11.1%	-0.55 [-1.05, -0.06]	<del></del>
[I/S] Ellis 2011	9.69	6.42	13	12.77	7.1	13	5.7%	-0.44 [-1.22, 0.34]	<del></del>
[I/S] Sethi 2010	15.7	4.2	9	15.4	4.8	10	4.5%	0.06 [-0.84, 0.96]	-
Subtotal (95% CI)			55			56	21.3%	-0.42 [-0.80, -0.04]	•
Heterogeneity: Tau <sup>2</sup> = 0.0	00; Chi <b>*</b> =	: 1.39, d	f= 2 (P	' = 0.50	$ I^2  = 0\%$	6			
Test for overall effect: Z=	2.17 (P	= 0.03)							
Total (95% CI)			371			341	100.0%	-0.43 [-0.63, -0.22]	•
Heterogeneity: Tau² = 0.0	04; Chi² =	13.19,	df = 8 (	P = 0.11	l); l² = 3	9%			-1 -05 0 05 1
Test for overall effect: Z =	4.06 (P	< 0.000	1)					_	-1 -0.5 0 0.5 1 avours experimental Favours control
Test for subgroup differe	nces: Ch	i² = 2.60	2 df = 2	2 (P = 0.	27). I²=	23.8%		Г	avours experimental ravours control



Figure 5. Attrition rates for intervention vs inactive control conditions.



 $I^2=67\%$ , P=.08).

# Web-Based or Computer-Delivered Intervention **Compared to Active Control**

There were seven trials that explicitly included an active control, but only three reported their outcome data relating to mental health outcomes of interest, or could not be included for reasons previously described. Data relating to attrition could be extracted from five of these trials. Two used the same active control in which participants viewed computer-based materials that provided descriptive information about depression and anxiety [44,45].

Two trials compared intervention to active control in investigating anxiety outcomes, both of which reported skewed data. Sensitivity analysis did not favor either intervention or active control (n=229, 2 RCTs, pooled SMD -0.18, CI -0.98

Figure 6. Attrition rates for intervention vs. active control conditions.

	Favours experir	Contr	ol		Odds Ratio	Odds Ratio		
Study or Subgroup	Events	Total	Events	Total	Weight	M-H, Random, 95% CI	M-H, Random, 95% CI	
[I/S] Cukrowicz 2007	0	81	0	81		Not estimable		
[I/S] Orbach 2007	13	47	15	43	50.9%	0.71 [0.29, 1.75]	<del></del>	
[I/S] Rose 2013	4	34	3	32	16.3%	1.29 [0.27, 6.27]		
[S] Chiauzzi 2008	3	80	2	80	12.4%	1.52 [0.25, 9.35]	<del>-  •</del> -	
[U] Braithwaite 2009	3	38	8	39	20.5%	0.33 [0.08, 1.36]		
Total (95% CI)		280		275	100.0%	0.74 [0.39, 1.40]	•	
Total events	23		28					
Heterogeneity: Tau <sup>2</sup> =	0.00; Chi <sup>2</sup> = $2.32$ ,	0.005 0.1 1 10 200						
Test for overall effect:	Z = 0.93 (P = 0.35)	Favours experimental Favours active control						

# Web-Based or Computer-Delivered Intervention **Compared to Comparison Intervention**

Five trials compared the intervention to a comparison intervention. Comparison interventions were a Web-based stress management intervention [28], a face-to-face version of the intervention [52], another computer-based CBT program [43], and an online support group [47]. Sethi's trial [50] compared intervention to two comparison interventions consisting of face-to-face CBT and this combined with MoodGym. The face-to-face CBT was selected for this analysis to avoid double-counting of the intervention condition's data. Outcome data from one trial could not be extracted for analysis [43], resulting in four trials, which all reported depression and anxiety

outcomes, and included two trials of MoodGym [47,50]. Sensitivity analyses were conducted for both outcomes as only one trial in each outcome reported non-skewed data (see Multimedia Appendix 5). For anxiety, neither intervention nor comparison were favored over each other (n=198, 4 RCTs, pooled SMD -0.10, CI -0.39 to 0.18, Z=0.71, P=.48;  $I^2$ =0%, P=.90; see Figure 7). Likewise for depression outcomes neither condition was favored (n=198, 4 RCTs, pooled SMD 0.33, CI -0.43 to 1.09, Z=0.85, P=.40) (see Figure 8). There was a significant high level of heterogeneity reported for depression  $(I^2=82\%, P=.001)$ . Only one study reported outcomes relating to psychological distress (reported in Multimedia Appendix 5). There were no differences between conditions in leaving the

to 0.62, Z=0.45, P=.66). A high level of heterogeneity was

reported ( $I^2=88\%$ , P<.001). The same two trials also reported

depression outcomes [44,45], which again were skewed.

Sensitivity analysis did not support either condition (n=229, 2

RCTs, pooled SMD -0.28, CI -0.75 to 0.20, Z=1.14, P=.25;

Only one trial assessed psychological distress within the intervention vs active control comparison [55]. It was not subject

to analysis due to being the sole study (see Multimedia

Appendix 5). There were no significant differences reported between attrition in the two arms (n=555, 5 RCTs, OR 0.74, CI

0.39-1.40, Z=0.93, P=.35;  $I^2=0\%$ , P=.51; see Figure 6). A total

of 23 (8.2%) participants left the intervention condition early,

compared to 28 (10.1%) in the active controls.



study early (n=194, 4 RCTs, OR 1.18, CI 0.02-60.23, Z=0.08, P=.93; I<sup>2</sup>=0%, P=.51). All attrition from the main intervention

condition came from one study [52], wherein 32 participants left the study early. Seven (8.6%) in the comparison intervention condition left the study early.

Figure 7. Sensitivity analysis of post-intervention anxiety outcomes for intervention compared to comparison intervention.

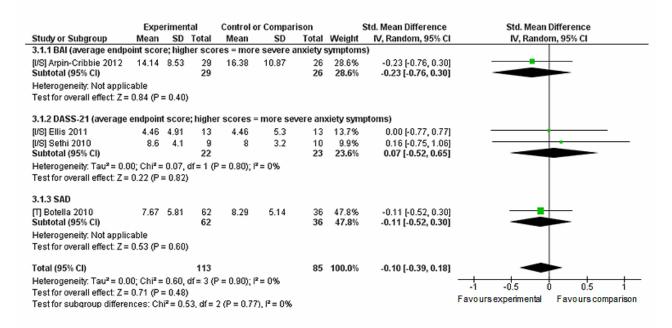
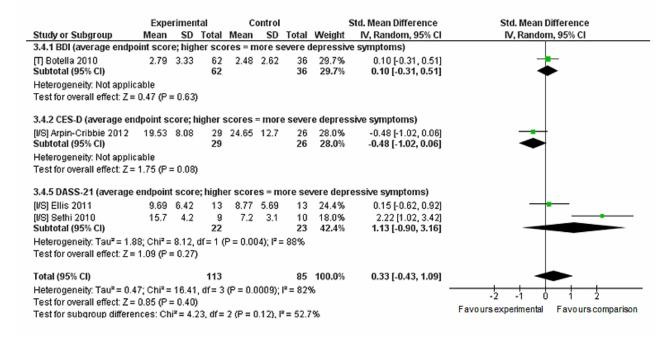


Figure 8. Sensitivity analysis of post-intervention depression outcomes for intervention compared to comparison intervention.



# **Additional Analyses**

Given some of the methodological issues identified in the review, some additional sensitivity meta-analyses were performed. More recent publications appeared to report greater levels of methodological detail, possibly due to the research field being more established. The CONSORT-EHEALTH statement is a checklist providing a minimum list of recommendations for reporting RCTs of Internet and mobile-based interventions; it expands upon the previously

published CONSORT statement [31,62]. The publication of the CONSORT-EHEALTH checklist was used as a benchmark for comparing 'older' (published ≤2011) to 'newer' (≥2012) publications. Included studies within the meta-analysis were separated based on their year of publication. These analyses could only be done for anxiety and depression outcomes in the intervention vs inactive control and vs comparison intervention comparisons due to low numbers of included trials and no differences in the publication dates in other comparisons and outcomes.



For depression outcomes in intervention compared to inactive control, a larger effect size was reported for more recent publications (n=164, 3 RCTs, pooled SMD -0.63, CI -0.94 to -0.31, Z=3.91, P<.001;  $I^2$ =0%, P=.70), than for older publications (n=548, 6 RCTs, pooled SMD -0.35, CI -0.60 to -0.09, Z=2.64, P=.008;  $I^2$ =47%, P=.09). For anxiety outcomes in the same comparison, there was little variation in the effect sizes and statistical significance in older (n=210, 4 RCTs, pooled SMD -0.60, CI -0.95 to -0.25, Z=3.37, P<.001;  $I^2$ =25%, P=.26) and newer publications (n=164, 3 RCTs, pooled SMD -0.55, CI -0.87 to -0.24, Z=3.46, P<.001;  $I^2$ =0%, P=.84). For depression and anxiety outcomes for intervention in contrast to a comparison intervention, there was only one post-2012 publication; analysis of all studies in this outcome is reported in the previous section. Looking at ≤2011 studies only, there was no difference reported between intervention and comparison for depression (n=143, 3 RCTs, pooled SMD 0.68, CI -0.33 to 1.69. Z=1.31. P=.19:  $I^2=82\%$ . P=.004) or anxiety (n=143. 3) RCTs, pooled SMD -0.05, CI -0.39 to 0.28, Z=0.30, P=.76  $(I^2=0\%, P=.086).$ 

Additional sensitivity analyses were also conducted to focus on trials that rewarded course credits for participation. This was not performed for the intervention vs active control comparison as all studies within this rewarded credit. Looking at studies that gave credit in the intervention vs inactive control comparison, the intervention was supported in improving anxiety outcomes (n=92, 3 RCTs, pooled SMD -0.75, CI -1.23 to -0.28, Z=3.10, P=.002;  $I^2=15\%$ , P=.31) but not for depression (n=267, 4 RCTs, pooled SMD -0.16, CI -0.41 to 0.08, Z=1.33, P=.18;  $I^2=0\%$ , P=.44). For studies that did not reward credit, intervention still supported anxiety (n=282, 4 RCTs, pooled SMD -0.51, CI -0.75 to -0.26, Z=4.07, P<.001;  $I^2=0\%$ , P=.75) and also supported depression (n=282, 5 RCTs, pooled SMD -0.55, CI -0.78 to -0.32, Z=4.66, P<.001;  $I^2=26\%$ , P=.25).

For participants who received credit in the intervention vs comparison intervention contrasts, neither condition was supported for anxiety (n=45, 2 RCTs, pooled SMD 0.07, CI -0.52 to 0.65, Z=0.22, P=.82;  $I^2$ =0%, P=.80) or depression (n=45, 2 RCTs, pooled SMD 1.13, CI -0.90 to 3.16, Z=1.09, P=.27;  $I^2$ =88%, P=.004). The same findings were repeated for participants that did not receive credit, upon anxiety (n=153, 2 RCTs, pooled SMD -0.15, CI -0.48 to 0.17, Z=0.93, P=.35;  $I^2$ =0%, P=.73) and depression outcomes (n=153, 2 RCTs, pooled SMD -0.16, CI -0.73 to 0.40, Z=0.57, P=.57;  $I^2$ =65%, P=.09).

# Discussion

#### **Principal Findings**

A total of 17 studies were retrieved for this review, of which 14 were entered into meta-analysis. The majority of studies administered measures of both depression and anxiety (9/17, 53%), with two also measuring stress or psychological distress. Two studies reported targeting depression alone, with the six remaining studies reporting a mixture of outcomes. The majority were Web-based trials (n=13) with four delivered via an offline

computer-delivered program. The review findings suggest Web-based and computer-delivered interventions can produce beneficial mental health outcomes in university students, supporting previous reviews of Internet and computerized interventions for depression and anxiety [14,16,40]. Our search found several recent publications not reviewed previously [4], which demonstrates the fast pace of publications in this field.

Findings demonstrated a difference in outcome data depending on the type of analyses conducted. Non-skewed data alone did not favor intervention in improving anxiety, but sensitivity analysis favored intervention when compared to inactive control. However, improvements in anxiety outcomes were not supported when intervention was compared to active control or comparison intervention. Similar findings were reported for depression outcomes. Non-skewed data for intervention compared to inactive control revealed a larger effect size (SMD -0.67) than the sensitivity analysis (SMD -0.43), suggesting skewed data can potentially affect the overall power of interventions. For psychological distress, the data did not support the intervention. The small number of studies, the different measures used, and the type of intervention complicates interpretation of findings. For stress, compared to inactive control, both meta-analyses supported intervention, with a larger effect found for sensitivity (SMD -0.73) than non-skewed analysis (-0.44). Similarly, the heterogeneity went from 0% for non-skewed analysis to 70% for sensitivity analysis, so this difference could be due to the skewed data.

When compared to inactive control, interventions appeared to be supported in improving outcomes apart from psychological distress. When compared to active control and comparison interventions, computer-delivered and Web-based interventions were not significantly supported in improving depression or anxiety. This was anticipated given that participants were still actively doing something, compared to an inactive control [40]. Neither intervention nor comparison intervention were significantly favored in meta-analysis, which may suggest some equivalency in their effect upon improving anxiety and depression outcomes. A reason this finding may have occurred could be due to the type of comparison intervention used. Two comparison interventions were face-to-face CBT, which is representative of the kind of help university students would typically receive for common mental health problems. Further research comparing these technology-based interventions to treatment-as-usual conditions would be beneficial in exploring the viability of self-guided Internet-based interventions for university students, and whether they have equivalency in comparison to the therapies young people would usually receive. Larger effect sizes within intervention vs inactive control comparisons than intervention vs active control have been reported previously in CCBT reviews [16,40]. Both active controls were identical in their content; the lack of significant effect found in the meta-analysis suggests neither intervention nor active control were more advantageous in improving outcomes. This finding may question what is the minimum level of active control needed to produce positive change.

Moderate to high heterogeneity were reported for two of the analyses comparing intervention against active control and comparison intervention. This could be due to the type of



comparison intervention or that differences in outcome data at baseline affected post-intervention symptom improvement. Grist and Cavanagh [16] identified type of control condition as being a significant moderating factor explaining heterogeneity within meta-analyses. In trials of CCBT, active controls often share some commonalities with the experimental intervention; effect sizes reported previously suggest CCBT can offer some additional small benefits in improving psychological outcomes [16]. A total of 13 studies involved CBT-based interventions, which supports findings from previous CCBT reviews [14-17]. While this continues to provide strong support for CCBT, research should explore what other evidence-based psychological and psychotherapeutic theories can be adapted to this medium [40]. It is difficult to determine which elements of the intervention produced the most beneficial effects, and there are many factors to consider, such as level of support, intervention length, the number and content of modules, and actual participant engagement.

Separating older and newer studies did appear to have an effect upon the effect sizes for depression outcomes in intervention vs inactive control comparisons, with a larger effect size found for more recent publications. Within the same comparison, there was little difference in effect sizes for anxiety, and separating the studies did not appear to add any additional insight into intervention vs comparison intervention analyses. These contrasting findings may suggest research into Internet interventions has somewhat strengthened over the years and become more methodologically sound. However, these links are tenuous given the small numbers of included trials within the separate analyses.

Future trials within university student populations should consider the effect of participant incentives and rewards upon outcomes; given that students are typically financially strained, outcomes in trials may differ from their real-world non-trial use of interventions. Separate sensitivity analyses were conducted to explore whether receiving participatory reward affected outcomes. Within the intervention vs inactive control comparison for anxiety, a larger effect size was reported for studies that did reward credit (SMD -0.75) than for those that did not (SMD –0.51). However, for depression the analysis did not support intervention in studies that rewarded credit, whereas those that did not use incentives reported a significant favoring for intervention (SMD –0.55). Sensitivity analyses for rewards within the intervention vs comparison intervention contrast reported similar findings in line with the main meta-analysis. The contrasting findings for this comparison do not allow us to precisely conclude that rewarding participants does increase an intervention's efficacy, but incentives and rewards are a factor to consider when disseminating trial findings. A meta-analysis of Web-based surveys found that incentives for participation increased individuals' motivation to start and complete the survey [63]. Similarly, college students who participated in an incentive-based online intervention for weight loss reported that financial rewards acted as a strong external motivator to lose weight and achieve weekly goals, although they also commented that the financial incentive did not influence their intrinsic motivation to participate [64]. The majority of studies that utilized participatory reward did so through providing course

credit. This may differ somewhat from financial incentives but nonetheless requires consideration as students may place similar personal value upon monetary and course credit rewards. Some publications insufficiently reported their outcome data. Authors should aim to provide a CONSORT-EHEALTH statement to help report their interventions [31] so the design and content of interventions can be viewed clearly. Authors in more recent publications appeared to report more aspects of this checklist in their respective publications.

Participant dropouts were reported in 12 studies; attrition is common in these types of intervention trials [65,66]. Two studies [50,54] had similar rationales for delivering their interventions over a short timeframe—shorter interventions are associated with increased engagement and retention of participants. Baseline symptoms have been associated with attrition rates—lower depressive symptoms were positively associated with increased adherence to interventions in one review [65]. As some of the included interventions recruited participants with minimal/mild symptomology, this is an issue to consider. Only two trials assessed whether participants' levels of adherence affected their level of post-intervention improvement upon mental health, in which no associations were found [48,53]. With Internet-delivered interventions, it can be difficult to assess participants' levels of intervention engagement and there may be variation in how participant engagement is defined [31].

Participant attrition was more likely to occur in intervention groups when compared to inactive control, with no association found for comparisons to active control or comparison intervention. This was found in a review of CCBT [16]. Grist suggests the finding of no attrition differences in intervention and active control groups indicates that attrition is common in any active condition, whether it be the experimental intervention or an active control, and is not just a consequence of receiving CCBT. It may suggest some level of support is required to help participants adhere to the intervention. Only a few trials provided detail about participants' reasons for dropping out. Attrition has commonly been used as a proxy measure of participant evaluation and attitudes towards CCBT [20,48]. Interventions that do not sufficiently engage or appeal to the user may be more susceptible to dropout [48]. Interventions could potentially show positive effects due to the unengaged participants withdrawing from the study [57]; attrition may partially account for this review's positive findings. Seeking participants' reasons for disengaging from intervention is important in helping identify factors affecting adherence.

Aside from Botella's trial, which aimed to treat diagnosable social phobia [52], none of the studies explored post-intervention diagnosis of mental disorders. This is important as these interventions are used as mental health prevention and longitudinal follow-up would allow us to explore the interventions' preventative effects. Help-seeking intentions and/or behaviors were not assessed through standardized measures in any study; these interventions can subsequently affect participants' help-seeking [40]. Over a third of participants in one trial stated that as a result of the intervention they had changed their behavior, which included seeking out more information, trying self-help techniques described in the



intervention, and supporting others [49]. It is understandable that follow-up may be difficult in university students given the transient nature of university life—students may change address or leave higher education between post-intervention and follow-up periods. The timing of conducting trials is important given the fluctuating demands occurring during the academic year. Only three studies reported when post-intervention measures were administered; two of these were during examination periods [44,49] and so improvements may also be demonstrated during periods of high stress.

Just over half the interventions were semi-guided. Most of these incorporated a strategy to maintain engagement and thereby encourage adherence, such as using standardized reminders, receiving the intervention at a study site, or support from a non-therapeutic individual. We did not analyze whether there were any differences in effects between semi-guided and self-administered interventions, and cannot make assumptions about the impact of human interaction upon intervention effectiveness. A previous review found larger effect sizes for self/un-guided interventions than ones involving guidance [16].

Two interventions [46,55] had a large amount of human contact with participants. In both trials, participants received weekly contact from researchers or from program coaches to support them in completing the intervention. This kind of support provides reduced training costs compared to interventions that involve support from health care professionals, and as the program coaches were students themselves, participants may have found them relatable. Administration of trials in researcher-monitored settings could have affected participants' engagement with the intervention [14]. Johannson and Andersson [34] found increased human therapeutic support given to users was significantly associated with larger intervention effects. There was limited evaluation regarding participants' perceptions about the beneficial or therapeutic effects of human support, but nonetheless the amount of contact participants had with another person could affect intervention effectiveness.

Mental health outcomes were assessed using a small number of well-established continuous measures aligned with diagnostic criteria. This made comparisons in the meta-analysis less complicated; however, having several measures can increase statistical heterogeneity [67]. We attempted to counteract this by investigating intervention effects by subgrouping each type of measure within each outcome, and looking separately at the overall pooled effect. By doing this, we could explore measurement comparisons for each outcome, which did show some variation in the different measures used for the same outcomes.

The overwhelming presence of skewed data in the included studies affected the quality of the available evidence. Skewed data has been reported previously in a review of computer-delivered interventions for reducing alcohol consumption [68]. Almost all included studies reported the mean and standard deviation from outcome measures, and none reported alternative measures of central tendency. Only a minority had transformed skewed data or used non-parametric tests. The meta-analyses reported a vast quantity of

heterogeneity, which hinders their generalizability, and the differences in the scoring range of measures may be a reason why it occurred. For example, the two psychological distress measures varied on their scoring range: the PHQ-4 (Patient Health Questionnaire) was a brief measure where scores range from 0 to 12, while scores on the K10 (Kessler Distress Scale) range from 0 to 40. Large heterogeneity has been reported previously in reviews of Internet-delivered and computer-based interventions for depression [40,69]. Richards and Richardson [69] suggest eligibility criteria can be a cause of heterogeneity. This is possible given the variation in the baseline symptomology eligibility criteria of included participants. Some trials recruited participants experiencing minimal to moderate levels of depression, anxiety, or stress [45-47,50]; within some of the same analyses, there were participants who were included if they were experiencing elevated symptoms [48,49]. This variation in symptomology may affect the overall power of the included interventions.

Small sample sizes were apparent. The smallest sample involved 38 participants, within which there were four arms, of which two contained nine participants each [50]. There was limited detail about power calculations to recruit appropriate sample sizes. The forest plots show studies with smaller samples were associated with larger confidence intervals and are less reliable than larger samples. Coupling this with the considerable skew means the findings need to be approached with caution. Completers analysis may bias the calculated effectiveness of interventions as these analyses are likely to produce larger outcome effects [70]. ITT analysis helps avoid selection bias that can occur if only those completing measures at all study time-points are analyzed [71].

The use of participation reminders requires consideration. Interventions trialed in the included studies may not have reminders when administered in a non-trial context. Three studies trialed MoodGym, a freely available online resource that any member of the public can sign up to. In this context, general public users do not receive reminders to complete the intervention—unlike in two included studies [47,50] where participants completed it in a monitored setting.

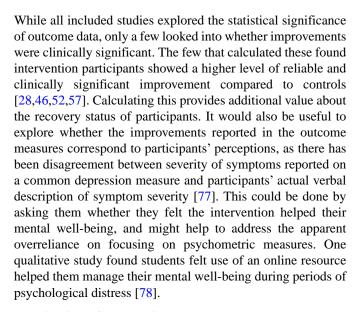
Funnel plots were briefly inspected to explore possible presence of publication bias; these did not appear to show any unusual asymmetry. This was approached with caution as funnel plot asymmetry should ideally be used when ≥10 studies are in analysis [72]. The majority of studies reported positive outcomes on at least one relevant mental symptomology measure. We did not include non-peer reviewed studies and so did not include unpublished data. As reported previously by Farrer [4], not all may have been designed for university students—instead they were sampled to opportunistically trial out the intervention and they may have some differences to the ideal target population. Participants in some studies were already experiencing minimal symptoms upon enrolment, meaning it is problematic to determine how much of an effect the intervention had upon reducing developmental risk of ill mental health. For example, intervention participants in one trial [44] reported a mean pre-post intervention decline of <3 points on the BDI (Beck Depression Inventory); at baseline, participants were already classified as having minimal depressive symptoms. It is difficult



to address the significance of this small decrease in already minimal symptomology, and the preventative effect of interventions is further complicated by limited follow-up. No studies assessed utilization of mental health services or diagnosis of mental disorders as an outcome measure, making it difficult to know if interventions reduced the risk of developing a mental disorder or affected mental health service use. For the meta-analyses, only post-intervention short-term data were used due to limited long-term follow-up. We are unsure about the long-term maintenance of improvements in outcomes.

Participants in seven studies received course or financial credit for participation [42-45,47,50,51,55] and eight samples were recruited from psychology degree courses. In sensitivity analyses, one comparison for depression (interventions vs inactive control) did not support the intervention, whereas it did in the overall analysis. This may bias findings as those who participated for credit are likely be different from students who seek help without an reward incentive for doing so. Likewise psychology students may be more knowledgeable about mental health and the trial process, and thus more receptive to interventions. However, the effects may be greater in students who were not aware of the possibilities of CBT/evidence-based approaches to improve mood. The overrepresentation of psychology students may account for the gender imbalance in recruitment [73]. Young male adults are frequently cited as being less likely to seek out help for their mental health [74,75], and it has been suggested Internet-based interventions could reach out to men [75]. Researchers need to reach out to students in other disciplines and also recruit more males to their trials. Another factor to consider relates to the age range of participants. Unlike Farrer [4], we did not have age as inclusion criteria for the review. The average age calculated from 15 included studies was 22.6 years, and some samples included older adults. This deviates from the traditional age range of university students, and older students may have different mental health needs than typically aged students. Given this, the findings may not be fully generalizable to younger students. Future research would benefit by focusing on sampling students within the 18-25 year age range typical of student populations, or consider age as a moderating factor of intervention effectiveness within this population.

A moderate risk of bias was calculated mostly due to insufficient details reported about trial methodology and outcome measures, meaning we were unclear about several risk of bias outcomes. Only a minority of studies reported their randomization method; this has been reported previously in reviews of CCBT, technology-based interventions, and interventions to improve help-seeking and stigmatizing attitudes and beliefs in university students [4,16,23,76]. Grading the blindness of participants in included studies may be irrelevant given the nature of the types of intervention and trial design [40]. Some studies insufficiently reported their data, which affects the quality of the available evidence. Reporting methodological factors, such as randomization method, concealment, and the blinding of research personnel, is essential to judging trial quality. Researchers in this field are becoming more aware of using CONSORT-EHEALTH guidelines in their publications [31], which addresses several of these methodological factors.



#### **Implications for Practice**

As the intervention vs comparison intervention analyses suggested some level of equivalence in outcomes, individuals working in student health, such as welfare advisors and counsellors, may be considering online and technology-based resources they can use to support their students. Some universities do appear interested in using online resources, as several British HEIs have incorporated Web-based interventions into their welfare services, such as the "CALM/Relief" series [79]. None of the included studies assessed whether these interventions had outcomes upon students' academic performance. This is likely to be an important outcome for policymakers given the reputation of their institutions. The best improvements in mental health outcomes may be achieved by combining self-help with face-to-face support [19]. To help address the increased demand for university-based counselling, online resources could be used as a support tool by university students while waiting to see a relevant professional [78]. Similarly, these resources could also be used as an adjunct by students in between counselling appointments.

#### **Implications for Research**

Future research needs to consider sufficient sample sizes required for trials, and address the skewed data present in outcome data by either transforming it or using alternative tests. Measurements of help-seeking intentions and behavior, as well as aspects of mental health literacy, would be highly useful in future research as online interventions are often promoted as an alternative to seeking face-to-face help or preventing onset of ill mental health [23]. Researchers would benefit from collaborating with the student population to understand what measurable outcomes are important to them; as these young people are in higher education to obtain a qualification, it is expected that academic performance and retention would be salient outcomes. Mental health difficulties can significantly impair students' academic performance and social functioning; future research should incorporate outcomes reflecting these domains. Gaining user evaluation of interventions through qualitative methods such as interviews and focus groups would also be highly useful in attaining feedback to address the worth



of the intervention and to make interventions more appropriate for student needs [20].

#### Limitations

All studies were coded by one author (EBD) and were discussed as necessary with CG. The use of one coder may have unintentionally biased the results. There is the possibility that relevant publications may have been missed in the search. However, the search was conducted on several databases and updated through a repeat search, as it had taken some time to conduct the review. Likewise, Farrer's review [4] was searched for additional publications. For meta-analysis, we could not extract data from three included trials, meaning the pool of data from included interventions was smaller. Similarly for the anxiety meta-analyses, measures that may reflect certain distinct aspects of anxiety disorders, such as anxiety sensitivity and social anxiety, were incorporated into one analysis for all anxiety outcomes, which may also have induced bias. The studies trialing the same three interventions had slight variation in how they individually conducted and how participants accessed the intervention. Lintvedt [49] coupled MoodGym with an information-only website, meaning participants received additional information not delivered in the other MoodGym trials [47,50]. The type of intervention may have influenced the reported heterogeneity. In their meta-analysis Internet-delivered CBT for depression and anxiety, Spek [14] found higher heterogeneity in treatment interventions compared to ones focused on prevention. For our review, there was only one intervention that could clearly be defined as treatment; however, there was variation in the type of universal and selective/indicated interventions being trialed. The level of human support and contact within included interventions is another aspect affecting participant-intervention engagement, which may have impacted effect sizes [14].

Trials of mobile apps for improving mental health outcomes were not included in this review, as it was felt these were still an emerging technology at the time. University students may be a group likely to use apps as they also present many of the same benefits as computer-based/Web-based interventions, but could be more accessible given the popularity of smartphones and tablets. Farrer's review [4] was explored for app-based interventions. A recent review of mental health apps for smartphones/tablets found only five apps that had been trialed [80], one of which was trialed on a student population [81]. However, as found with several in the present review, this trial's methodology and data were not reported clearly and it is unclear whether the intervention was a smartphone app.

Several studies analyzed conducted completers analyses, which may bias review findings as these analyses are likely to produce larger outcome effects [70]. All interventions used different content and multimedia, which could affect how much participants interacted with the intervention and subsequently

their effectiveness [23]. It is difficult to know whether improvements produced by both intervention and active control conditions would have been maintained in the long-term due to limited follow-up. Given that some active controls/comparison interventions produced similar outcome effects to the intervention being trialed, consideration is needed regarding the minimum intervention needed to produce effective change in outcomes. Use of active controls may result in difficulty in understanding the true effect of the experimental intervention upon outcomes [70].

Interventions from different theoretical approaches were combined together for the meta-analysis. Limited numbers of non-CBT trials meant separate analyses exploring different approaches could not be conducted. Although there were only a small number of non-CBT trials within meta-analyses, this could potentially skew findings and so future reviews may want to separately analyze outcomes based on the theoretical underpinning of interventions. Random Effects Models were used for all analyses; however, this may induce bias as it places larger significance on smaller studies [82]. Many trials involved small samples, meaning this bias may have occurred. Finally, no-treatment control and wait-list controls were collapsed into one comparison category (inactive control) for analysis. There were seven trials using wait-list and four using a no-treatment control. This could affect findings as those assigned to wait-list control would have been expecting to receive intervention at some point and may show improvements in their symptomology due to expectation effects.

#### **Conclusions**

Overall, this review provides some cautious findings that suggest online and computer-delivered interventions can potentially be beneficial in improving depression, anxiety, and psychological distress outcomes in university students. These interventions are not a panacea for all, but do provide an easily implemented health promotion and prevention strategy that can be easily reached by university students. The benefits of these interventions may potentially help HEIs in promoting good mental health and well-being to its population and support students' academic performance [83]. However, trials in this review did not assess students' academic performance before or after receiving intervention. The findings support the effectiveness of the adaptation of CBT into self-guided, Internet-delivered interventions. However, methodological shortcomings, including small sample sizes and a large amount of skewed data, mean the findings need to be treated with a high degree of caution. As concluded in a meta-analysis of psycho-educational mental health interventions [70], there needs to be more investigation into the factors influencing intervention effectiveness. Further participant feedback is encouraged to evaluate online and computer-based interventions and to help further tailor interventions to university student populations.

#### Acknowledgments

EBD is supported by funding from Mental Health Research UK, who were not involved in this review. RM is partly supported by NIHR CLAHRC (National Institute for Health Research Collaboration for Leadership in Applied Health Research and Care)



East Midlands and NIHR Mindtech HTC (Health Technology Co-operative). The authors would like to thank Professor Clive Adams and Hannah Jones (The University of Nottingham) for their help in the review process and analysis, and Dr Lou Farrer (Australian National University) for providing advice regarding classifying the types of intervention.

#### **Conflicts of Interest**

None declared.

# Multimedia Appendix 1

Search terms used in online databases.

[PDF File (Adobe PDF File), 305KB - jmir v16i5e130 app1.pdf]

# Multimedia Appendix 2

List of studies excluded from the review.

[PDF File (Adobe PDF File), 211KB - jmir v16i5e130 app2.pdf]

# Multimedia Appendix 3

PRISMA checklist.

[PDF File (Adobe PDF File), 249KB - jmir\_v16i5e130\_app3.pdf]

# Multimedia Appendix 4

Summary of Web-based and computer-delivered interventions to improve depression, anxiety, psychological distress, and stress conducted in university student populations included in the present review.

[PDF File (Adobe PDF File), 119KB - jmir v16i5e130 app4.pdf]

# Multimedia Appendix 5

Non-skewed data that could not be incorporated into meta-analyses due to being sole study for specific outcomes of interest.

[PDF File (Adobe PDF File), 297KB - jmir\_v16i5e130\_app5.pdf]

#### References

- 1. Zivin K, Eisenberg D, Gollust SE, Golberstein E. Persistence of mental health problems and needs in a college student population. J Affect Disord 2009 Oct;117(3):180-185. [doi: 10.1016/j.jad.2009.01.001] [Medline: 19178949]
- 2. Ibrahim AK, Kelly SJ, Adams CE, Glazebrook C. A systematic review of studies of depression prevalence in university students. J Psychiatr Res 2013 Mar;47(3):391-400. [doi: 10.1016/j.jpsychires.2012.11.015] [Medline: 23260171]
- 3. Macaskill A. The mental health of university students in the United Kingdom. British Journal of Guidance & Counselling 2013 Aug;41(4):426-441. [doi: 10.1080/03069885.2012.743110]
- 4. Farrer L, Gulliver A, Chan JK, Batterham PJ, Reynolds J, Calear A, et al. Technology-based interventions for mental health in tertiary students: systematic review. J Med Internet Res 2013;15(5):e101 [FREE Full text] [doi: 10.2196/jmir.2639] [Medline: 23711740]
- 5. Andrews B, Wilding JM. The relation of depression and anxiety to life-stress and achievement in students. Br J Psychol 2004 Nov;95(Pt 4):509-521. [doi: 10.1348/0007126042369802] [Medline: 15527535]
- 6. Hysenbegasi A, Hass SL, Rowland CR. The impact of depression on the academic productivity of university students. J Ment Health Policy Econ 2005 Sep;8(3):145-151. [Medline: <u>16278502</u>]
- 7. Russell G, Shaw S. A study to investigate the prevalence of social anxiety in a sample of higher education students in the United Kingdom. J Ment Health 2009 Jan;18(3):198-206. [doi: 10.1080/09638230802522494]
- 8. Eisenberg D, Golberstein E, Gollust SE. Help-seeking and access to mental health care in a university student population. Med Care 2007 Jul;45(7):594-601. [doi: 10.1097/MLR.0b013e31803bb4c1] [Medline: 17571007]
- 9. Gulliver A, Griffiths KM, Christensen H. Perceived barriers and facilitators to mental health help-seeking in young people: a systematic review. BMC Psychiatry 2010;10:113 [FREE Full text] [doi: 10.1186/1471-244X-10-113] [Medline: 21192795]
- 10. Proudfoot J, Klein B, Barak A, Carlbring P, Cuijpers P, Lange A, et al. Establishing guidelines for executing and reporting Internet intervention research. Cognitive Behaviour Therapy 2011 Jun;40(2):82-97. [doi: 10.1080/16506073.2011.573807]
- 11. Carey KB, Scott-Sheldon LA, Elliott JC, Bolles JR, Carey MP. Computer-delivered interventions to reduce college student drinking: a meta-analysis. Addiction 2009 Nov;104(11):1807-1819 [FREE Full text] [doi: 10.1111/j.1360-0443.2009.02691.x] [Medline: 19744139]



- 12. Ryan ML, Shochet IM, Stallman HM. Universal online interventions might engage psychologically distressed university students who are unlikely to seek formal help. Advances in Mental Health 2010 Aug;9(1):73-83. [doi: 10.5172/jamh.9.1.73]
- 13. Taylor CB, Luce KH. Computer- and internet-based psychotherapy interventions. Current Directions in Psychol Sci 2003 Feb;12(1):18-22. [doi: 10.1111/1467-8721.01214]
- 14. Spek V, Cuijpers P, Nyklícek I, Riper H, Keyzer J, Pop V. Internet-based cognitive behaviour therapy for symptoms of depression and anxiety: a meta-analysis. Psychol Med 2007 Mar;37(3):319-328. [doi: 10.1017/S0033291706008944] [Medline: 17112400]
- 15. Kaltenthaler E, Parry G, Beverley C, Ferriter M. Computerised cognitive-behavioural therapy for depression: systematic review. Br J Psychiatry 2008 Sep;193(3):181-184 [FREE Full text] [doi: 10.1192/bjp.bp.106.025981] [Medline: 18757972]
- 16. Grist R, Cavanagh K. Computerised cognitive behavioural therapy for common mental health disorders, what works, for whom under what circumstances? A systematic review and meta-analysis. J Contemp Psychother 2013;43(4):243-251. [doi: 10.1007/s10879-013-9243-y]
- 17. Foroushani PS, Schneider J, Assareh N. Meta-review of the effectiveness of computerised CBT in treating depression. BMC Psychiatry 2011;11:131 [FREE Full text] [doi: 10.1186/1471-244X-11-131] [Medline: 21838902]
- 18. Escoffery C, Miner KR, Adame DD, Butler S, McCormick L, Mendell E. Internet use for health information among college students. J Am Coll Health 2005;53(4):183-188. [doi: 10.3200/JACH.53.4.183-188] [Medline: 15663067]
- 19. Rickwood D, Bradford S. The role of self-help in the treatment of mild anxiety disorders in young people: an evidence-based review. Psychol Res Behav Manag 2012;5:25-36 [FREE Full text] [doi: 10.2147/PRBM.S23357] [Medline: 22427736]
- 20. Mitchell N, Gordon PK. Attitudes towards computerized CBT for depression amongst a student population. Behav Cognit Psychother 2007 May 14;35(04):421. [doi: 10.1017/S1352465807003700]
- 21. Royal College of Psychiatrists. London: Royal College of Psychiatrists. 2011. Mental health of students in higher education URL: <a href="http://www.rcpsych.ac.uk/publications/collegereports/cr/cr166.aspx">http://www.rcpsych.ac.uk/publications/collegereports/cr/cr166.aspx</a> [accessed 2014-04-01] [WebCite Cache ID 60VSdeAzn]
- 22. Lintvedt OK, S rensen K, Østvik AR, Verplanken B, Wang CE. The need for Web-based cognitive behavior therapy among university students. Journal of Technology in Human Services 2008 Jul 03;26(2-4):239-258. [doi: 10.1080/15228830802096705]
- 23. Gulliver A, Griffiths KM, Christensen H, Brewer JL. A systematic review of help-seeking interventions for depression, anxiety and general psychological distress. BMC Psychiatry 2012;12:81 [FREE Full text] [doi: 10.1186/1471-244X-12-81] [Medline: 22799879]
- 24. Yager Z, O'Dea JA. Prevention programs for body image and eating disorders on university campuses: a review of large, controlled interventions. Health Promot Int 2008 Jun;23(2):173-189 [FREE Full text] [doi: 10.1093/heapro/dan004] [Medline: 18263883]
- 25. Bewick BM, Trusler K, Barkham M, Hill AJ, Cahill J, Mulhern B. The effectiveness of Web-based interventions designed to decrease alcohol consumption--a systematic review. Prev Med 2008 Jul;47(1):17-26. [doi: 10.1016/j.ypmed.2008.01.005] [Medline: 18302970]
- 26. Givi H, Imani H, Agh A, Mohammadipourrik N, Mehrabadi S. Efficiency of computerized cognitive behavioral therapy versus clinical intervention for the treatment of major depression translated from Farsi. Koomesh: Journal of Semnan University of Medical Sciences 2012;13(2):218-224.
- 27. Kenardy J, McCafferty K, Rosa V. Internet-delivered indicated prevention for anxiety disorders: Six-month follow-up. Clinical Psychologist 2006;10(1):39-42. [doi: 10.1080/13284200500378746]
- 28. Arpin-Cribbie C, Irvine J, Ritvo P. Web-based cognitive-behavioral therapy for perfectionism: a randomized controlled trial. Psychother Res 2012 Mar;22(2):194-207. [doi: 10.1080/10503307.2011.637242] [Medline: 22122217]
- 29. Arpin-Cribbie CA, Irvine J, Ritvo P, Cribbie RA, Flett GL, Hewitt PL. Perfectionism and psychological distress: A modeling approach to understanding their therapeutic relationship. J Rat-Emo Cognitive-Behav Ther 2008 Feb 27;26(3):151-167. [doi: 10.1007/s10942-007-0065-2]
- 30. Higgins J, Deeks JJ. Selecting studies and collecting data. In: Higgins J, Green S, editors. Cochrane Handbook for Systematic Reviews of Interventions. Chichester, England: Wiley-Blackwell; 2008.
- 31. Eysenbach G, CONSORT-EHEALTH Group. CONSORT-EHEALTH: improving and standardizing evaluation reports of Web-based and mobile health interventions. J Med Internet Res 2011;13(4):e126 [FREE Full text] [doi: 10.2196/jmir.1923] [Medline: 22209829]
- 32. The Cochrane Collaboration. Review Manager Software (RevMan) (Version 5.1). Copenhagen: The Nordic Cochrane Centre; 2012. URL: <a href="http://tech.cochrane.org/Revman">http://tech.cochrane.org/Revman</a> [accessed 2014-05-09] [WebCite Cache ID 6PRD63U1D]
- 33. Mrazek PJ, Haggerty RJ. In: Mrazek PJ, Haggerty RJ, editors. Reducing Risks for Mental Disorders: Frontiers for Preventive Intervention Research. Washington DC, USA: The National Academies Press; 1994.
- 34. Johansson R, Andersson G. Internet-based psychological treatments for depression. Expert Rev Neurother 2012 Jul;12(7):861-870. [doi: 10.1586/ern.12.63] [Medline: 22853793]
- 35. Higgins J, Altman DG. Assessing risk of bias in included studies. In: Higgins J, Green S, editors. Cochrane Handbook for Systematic Reviews of Interventions. Chichester, England: Wiley-Blackwell; 2008.



- 36. Altman DG, Bland JM. Statistics notes: detecting skewness from summary information. BMJ 1996 Nov 9;313(7066):1200 [FREE Full text] [Medline: 8916759]
- 37. Hedges LV, Vevea JL. Estimating effect size under publication bias: Small sample properties and robustness of a random effects selection model. Journal of Educational and Behavioral Statistics 1996 Jan 01;21(4):299-332. [doi: 10.3102/10769986021004299]
- 38. Deeks JJ, Higgins J, Altman DG. Analysing data and undertaking meta-analyses. In: Higgins J, Green S, editors. Cochrane Handbook for Systematic Reviews of Interventions. Chichester, England: Wiley-Blackwell; 2008.
- 39. Hofmann SG, Sawyer AT, Witt AA, Oh D. The effect of mindfulness-based therapy on anxiety and depression: A meta-analytic review. J Consult Clin Psychol 2010 Apr;78(2):169-183 [FREE Full text] [doi: 10.1037/a0018555] [Medline: 20350028]
- 40. Andersson G, Cuijpers P. Internet-based and other computerized psychological treatments for adult depression: a meta-analysis. Cogn Behav Ther 2009;38(4):196-205. [doi: 10.1080/16506070903318960] [Medline: 20183695]
- 41. Higgins JP, Thompson SG, Deeks JJ, Altman DG. Measuring inconsistency in meta-analyses. BMJ 2003 Sep 6;327(7414):557-560 [FREE Full text] [doi: 10.1136/bmj.327.7414.557] [Medline: 12958120]
- 42. Radhu N, Daskalakis ZJ, Arpin-Cribbie CA, Irvine J, Ritvo P. Evaluating a Web-based cognitive-behavioral therapy for maladaptive perfectionism in university students. J Am Coll Health 2012;60(5):357-366. [doi: 10.1080/07448481.2011.630703] [Medline: 22686358]
- 43. Braithwaite SR, Fincham FD. ePREP: Computer based prevention of relationship dysfunction, depression and anxiety. Journal of Social and Clinical Psychology 2007 May;26(5):609-622. [doi: 10.1521/jscp.2007.26.5.609]
- 44. Braithwaite SR, Fincham FD. A randomized clinical trial of a computer based preventive intervention: replication and extension of ePREP. J Fam Psychol 2009 Feb;23(1):32-38. [doi: 10.1037/a0014061] [Medline: 19203157]
- 45. Cukrowicz KC, Joiner TE. Computer-based intervention for anxious and depressive symptoms in a non-clinical population. Cogn Ther Res 2007 Apr 4;31(5):677-693. [doi: 10.1007/s10608-006-9094-x]
- 46. Day V, McGrath PJ, Wojtowicz M. Internet-based guided self-help for university students with anxiety, depression and stress: a randomized controlled clinical trial. Behav Res Ther 2013 Jul;51(7):344-351. [doi: 10.1016/j.brat.2013.03.003] [Medline: 23639300]
- 47. Ellis LA, Campbell AJ, Sethi S, O'Dea BM. Comparative randomized trial of an online cognitive-behavioral therapy program and an online support group for depression and anxiety. J Cyber Ther Rehabil 2011;4(4):461-467.
- 48. Kenardy J, McCafferty K, Rosa V. Internet-delivered indicated prevention for anxiety disorders: A randomized controlled trial. Behav Cognit Psychother 2003;31(3):279-289. [doi: 10.1017/S1352465803003047]
- 49. Lintvedt OK, Griffiths KM, Sørensen K, Østvik AR, Wang CE, Eisemann M, et al. Evaluating the effectiveness and efficacy of unguided Internet-based self-help intervention for the prevention of depression: a randomized controlled trial. Clin Psychol Psychother 2013;20(1):10-27. [doi: 10.1002/cpp.770] [Medline: 21887811]
- 50. Sethi S, Campbell AJ, Ellis LA. The use of computerized self-help packages to treat adolescent depression and anxiety. Journal of Technology in Human Services 2010 Aug 31;28(3):144-160. [doi: 10.1080/15228835.2010.508317]
- 51. Taitz I. Learning lucid dreaming and its effect on depression in undergraduates. International Journal of Dream Research 2011;4(2):117-126. [doi: 10.11588/ijodr.2011.2.9123]
- 52. Botella C, Gallego MJ, Garcia-Palacios A, Guillen V, Baños RM, Quero S, et al. An Internet-based self-help treatment for fear of public speaking: a controlled trial. Cyberpsychol Behav Soc Netw 2010 Aug;13(4):407-421. [doi: 10.1089/cyber.2009.0224] [Medline: 20712499]
- 53. Chiauzzi E, Brevard J, Thum C, Thurn C, Decembrele S, Lord S. MyStudentBody-Stress: an online stress management intervention for college students. J Health Commun 2008 Sep;13(6):555-572. [doi: 10.1080/10810730802281668] [Medline: 18726812]
- 54. Cavanagh K, Strauss C, Cicconi F, Griffiths N, Wyper A, Jones F. A randomised controlled trial of a brief online mindfulness-based intervention. Behav Res Ther 2013 Sep;51(9):573-578. [doi: 10.1016/j.brat.2013.06.003] [Medline: 23872699]
- 55. Rose RD, Buckey JC, Zbozinek TD, Motivala SJ, Glenn DE, Cartreine JA, et al. A randomized controlled trial of a self-guided, multimedia, stress management and resilience training program. Behav Res Ther 2013 Feb;51(2):106-112. [doi: 10.1016/j.brat.2012.11.003] [Medline: 23262118]
- 56. Kanekar A, Sharma M, Atri A. Enhancing social support, hardiness, and acculturation to improve mental health among Asian Indian international students. Int Q Community Health Educ 2009;30(1):55-68. [doi: 10.2190/IQ.30.1.e] [Medline: 20353927]
- 57. Orbach G, Lindsay S, Grey S. A randomised placebo-controlled trial of a self-help Internet-based intervention for test anxiety. Behav Res Ther 2007 Mar;45(3):483-496. [doi: 10.1016/j.brat.2006.04.002] [Medline: 16814744]
- 58. Bitsika V, Sharpley CF, Rubenstein V. What stresses university students: An interview investigation of the demands of tertiary studies. Australian Journal of Guidance and Counselling 2010;20(1):41-54. [doi: 10.1375/ajgc.20.1.41]
- 59. Rolstad S, Adler J, Rydén A. Response burden and questionnaire length: is shorter better? A review and meta-analysis. Value Health 2011 Dec;14(8):1101-1108. [doi: 10.1016/j.jval.2011.06.003] [Medline: 22152180]



- 60. Currie SL, McGrath PJ, Day V. Development and usability of an online CBT program for symptoms of moderate depression, anxiety, and stress in post-secondary students. Computers in Human Behavior 2010 Nov;26(6):1419-1426. [doi: 10.1016/j.chb.2010.04.020]
- 61. Schunemann H, Oxman A, Higgins J, Vist G, Glasziou P, Guyatt G. Presenting results and 'summary of findings' tables. In: Higgins J, Green S, editors. Cochrane Handbook for Systematic Reviews of Interventions. Chichester, England: Wiley-Blackwell; 2008.
- 62. Schulz KF, Altman DG, Moher D. CONSORT 2010 Statement: updated guidelines for reporting parallel group randomised trials. BMJ 2010;c332:340. [doi: 10.1136/bmj.c332]
- 63. Göritz A. Incentives in Web studies: Methodological issues and a review. International Journal of Internet Science 2006;1(1):58-70.
- 64. Davy BM, Potter KL, Dennis Parker EA, Harden S, Hill JL, Halliday TM, et al. Feasibility, effectiveness, and perceptions of an Internet-and incentive-based behavioral weight loss intervention for overweight and obese college freshmen: A mixed methods approach. OJPM 2013;3(7):429-440. [doi: 10.4236/ojpm.2013.37058]
- 65. Christensen H, Griffiths KM, Farrer L. Adherence in internet interventions for anxiety and depression. J Med Internet Res 2009;11(2):e13 [FREE Full text] [doi: 10.2196/jmir.1194] [Medline: 19403466]
- 66. Waller R, Gilbody S. Barriers to the uptake of computerized cognitive behavioural therapy: a systematic review of the quantitative and qualitative evidence. Psychol Med 2009 May;39(5):705-712. [doi: 10.1017/S0033291708004224] [Medline: 18812006]
- 67. Lieb K, Völlm B, Rücker G, Timmer A, Stoffers JM. Pharmacotherapy for borderline personality disorder: Cochrane systematic review of randomised trials. Br J Psychiatry 2010 Jan;196(1):4-12 [FREE Full text] [doi: 10.1192/bjp.bp.108.062984] [Medline: 20044651]
- 68. Khadjesari Z, Murray E, Hewitt C, Hartley S, Godfrey C. Can stand-alone computer-based interventions reduce alcohol consumption? A systematic review. Addiction 2011 Feb;106(2):267-282. [doi: 10.1111/j.1360-0443.2010.03214.x] [Medline: 21083832]
- 69. Richards D, Richardson T. Computer-based psychological treatments for depression: a systematic review and meta-analysis. Clin Psychol Rev 2012 Jun;32(4):329-342. [doi: 10.1016/j.cpr.2012.02.004] [Medline: 22466510]
- 70. Donker T, Griffiths KM, Cuijpers P, Christensen H. Psychoeducation for depression, anxiety and psychological distress: a meta-analysis. BMC Med 2009;7:79 [FREE Full text] [doi: 10.1186/1741-7015-7-79] [Medline: 20015347]
- 71. Jüni P, Altman DG, Egger M. Systematic reviews in health care: Assessing the quality of controlled clinical trials. BMJ 2001 Jul 7;323(7303):42-46 [FREE Full text] [Medline: 11440947]
- 72. Sterne J, Egger M, Moher D. Addressing reporting biases. In: Higgins J, Green S, editors. Cochrane Handbook for Systematic Reviews of Interventions. Chichester, England: Wiley-Blackwell; 2008.
- 73. Willyard C. Men: A growing minority?. 2011. URL: <a href="http://www.apa.org/gradpsych/2011/01/cover-men.aspx">http://www.apa.org/gradpsych/2011/01/cover-men.aspx</a> [accessed 2013-11-21] [WebCite Cache ID 6LIglXb7Q]
- 74. Ridge D, Emslie C, White A. Understanding how men experience, express and cope with mental distress: where next? Sociol Health Illn 2011 Jan;33(1):145-159. [doi: 10.1111/j.1467-9566.2010.01266.x] [Medline: 21039617]
- 75. Ellis LA, Collin P, Hurley PJ, Davenport TA, Burns JM, Hickie IB. Young men's attitudes and behaviour in relation to mental health and technology: implications for the development of online mental health services. BMC Psychiatry 2013;13:119 [FREE Full text] [doi: 10.1186/1471-244X-13-119] [Medline: 23601273]
- 76. Yamaguchi S, Wu SI, Biswas M, Yate M, Aoki Y, Barley EA, et al. Effects of short-term interventions to reduce mental health-related stigma in university or college students: a systematic review. J Nerv Ment Dis 2013 Jun;201(6):490-503. [doi: 10.1097/NMD.0b013e31829480df] [Medline: 23719324]
- 77. Malpass A, Shaw A, Kessler D, Sharp D. Concordance between PHQ-9 scores and patients' experiences of depression: a mixed methods study. Br J Gen Pract 2010 Jun;60(575):e231-e238 [FREE Full text] [doi: 10.3399/bjgp10X502119] [Medline: 20529486]
- 78. Davis-McCabe C. CALM: Two years on students' experience of the CALM approach. Association for University and College Counselling Journal 2009;November:25-27.
- 79. Ultrasis. Leading universities purchase Relief series and Beating the Blues programmes. 2008 Feb 13. URL: <a href="http://ultrasisplc.com/news/article/170.html">http://ultrasisplc.com/news/article/170.html</a> [accessed 2013-11-28] [WebCite Cache ID 6LSrMPQZL]
- 80. Donker T, Petrie K, Proudfoot J, Clarke J, Birch MR, Christensen H. Smartphones for smarter delivery of mental health programs: a systematic review. J Med Internet Res 2013;15(11):e247 [FREE Full text] [doi: 10.2196/jmir.2791] [Medline: 24240579]
- 81. Grassi A, Gaggioli A, Riva G. New technologies to manage exam anxiety. Stud Health Technol Inform 2011;167:57-62. [Medline: 21685642]
- 82. Sterne JA, Sutton AJ, Ioannidis JP, Terrin N, Jones DR, Lau J, et al. Recommendations for examining and interpreting funnel plot asymmetry in meta-analyses of randomised controlled trials. BMJ 2011;343:d4002. [Medline: 21784880]
- 83. Regehr C, Glancy D, Pitts A. Interventions to reduce stress in university students: a review and meta-analysis. J Affect Disord 2013 May 15;148(1):1-11. [doi: 10.1016/j.jad.2012.11.026] [Medline: 23246209]



## **Abbreviations**

ASI: Anxiety Sensitivity Inventory BAI: Beck Anxiety Inventory BDI: Beck Depression Inventory CBT: Cognitive Behavioral Therapy

**CCBT:** Computerized Cognitive Behavioral Therapy

CES-D: Center for Epidemiologic Studies Depression Scale

CI: confidence interval

**DASS-21:** Depression Anxiety and Stress Scale – 21 item version

**HEI:** higher education institution

ITT: intention-to-treat

**K-10:** Kessler Distress Scale – 10 item version **PHQ-4:** Patient Health Questionnaire – 4 item version

PRISMA: Preferred Reporting Items for Systematic Reviews and Meta-Analyses

PSS: Perceived Stress Scale RAM: Random Effects Model RCT: Randomized Controlled Trial SAD: Social Avoidance and Distress scale SMD: Standardized Mean Difference

**TAI:** Test Anxiety Inventory [U]: universal intervention

[I/S]: indicated or selective intervention

[T]: treatment intervention

Edited by G Eysenbach; submitted 29.11.13; peer-reviewed by A Gulliver, C Spates; comments to author 11.02.14; revised version received 14.03.14; accepted 30.03.14; published 16.05.14

Please cite as:

Davies EB, Morriss R, Glazebrook C

Computer-Delivered and Web-Based Interventions to Improve Depression, Anxiety, and Psychological Well-Being of University Students: A Systematic Review and Meta-Analysis

J Med Internet Res 2014;16(5):e130 URL: <u>http://www.jmir.org/2014/5/e130/</u>

doi:<u>10.2196/jmir.3142</u> PMID:<u>24836465</u>

©E Bethan Davies, Richard Morriss, Cris Glazebrook. Originally published in the Journal of Medical Internet Research (http://www.jmir.org), 16.05.2014. This is an open-access article distributed under the terms of the Creative Commons Attribution License (http://creativecommons.org/licenses/by/2.0/), which permits unrestricted use, distribution, and reproduction in any medium, provided the original work, first published in the Journal of Medical Internet Research, is properly cited. The complete bibliographic information, a link to the original publication on http://www.jmir.org/, as well as this copyright and license information must be included.

